PRINTED IN JAPAN

Take America Corporation 390 Holbrook Dree, Wheeling Elinpix 60093 U S A

TA/10<sup>14</sup> and SAINT SWORD<sup>14</sup> are trademarks of Talto Corporation.

Sega<sup>ter</sup> and Ganasia<sup>ter</sup> are tredamarks of Sega Enlargnisas LTD

GTATO 1991 This pame is loonaad by Seps Enterprises Ltd. for play on the Seps"# Gamesia"\* System





## INSTRUCTION MANUAL

### Loading Instructions/Starting Up:

- Set up your General System by following the steps in your General System instruction menual Plug in Costiol Fad 1
- 2 Make sure the power switch is OFF Then unsert the South Sword cartridge into the console. With its lakel facing towing you, press the cartridge lensly into the cartridge slot.
- 3 Turn the power switch ON. In a few memory, the Sunt Sword Title screen appears (ii) the Title screen doesn't appear, turn the power switch OFF Make stars your system is set up correctly and the cattudge is purportly mented Then turn the power switch OFF (NA apias).

EMPORTANT: Always make size that the System is turned OFF before inserting or netrowing your Genesis Cartridge

NOTE: Saint Sword is for one player only ???



# Contents

- Starting Up 1
- Freedom from the Clutches of Evil 3
  - Take Control! 4
  - Getting Started 5
  - Metamorphoses 8
    - Magic 12
      - Items 14
    - Stages 15
  - Enemy Characters 17

# Story

As though in answer to prayer, a young Tilan warrior regained the power of good, once possessed only by the Tilan of old. This warrior ghined up power to basing his far and a south the same set of the and a worth the sease. His name was Macress. Many have called him Saint and worth the same sets and many the has set with his sword in hand, he has set preparation for the final confict with Gergan.

### Take Control!

Saint Sword is for one player only. Please connect the Control Pad cable to the Player 1 terminal on the console.



 Macress can metamorphose into 3 different forms. He is controlled differently in each form. (see page 8 for details)

 As the game progresses, Macross will gain the ability to use seven types of magic. (see page 12 for details)

### Getting Started

#### Starting the game

At the Title screen, press the Start Button once and the Opticos screen will appear Using the D-Button, move the cursor to NEW GAME: and press the Start Button for Button A.B Start Button for Button A.B



### Options

From the Options screen choose OFTION with the D-Button and press the Sourt Botton for Button A. E or C1. You will be given a list of features to choose from



#### \* PLAYERS

Macress can be given three to five lives. Choose the mamber of lives by moving the cursor left or right with the D-flatton

### + HVIL

This adjusts the difficulty of the game. The choices an NOBMAL and HARD. Make your choice using the D-Botton.

#### \* SOUND TEST

They allows you to hear the various redisdes that are heard during the game. Choose a tase by moving the D-Batton

### \* DO

Choose EXIT and press the Start Batton to return to the Title screen

### - Password

• passed Choose PASSWORD and press the Start Battern. The Transrood entry screen real appears if you enter the provided that was given to you when you familied plaving list, you can begin again from the level where you has all end.



Extering Your Paseword		
D-Sation movies cursur	Batton A	mowes back one space
Start Button returns to Title screen	Ection B	finalizes an entry
	Buitton C	moves forward

Once your preserved has been entered, move the cursor to ED at the bottom right corner and press Batton B. If the provoved was imput correctly, the word "OK will appear and the game will begin

#### Continue

Once the game is over, the Table screen well appear and the wood "CONTINUE" will be displayed in the menu Choose CONTINUE" with the D-Busins and press the Sort Busine no alart playing the game from the stage schere th game ended



#### Castion

If PASSWORD is chosen frees the Title screen when COTINUE is also displayed and a mutaken password is entered, the game will start from Stage 1 even if CONTINUE is subsequerity chosen.

### The Game Screen



ndicates present many carebulates

4. NOT indicates that a loss has been obtained flow to territory to clear the state and appears when an energy is defeated?

### A REAL PROPERTY AND INCOME.

When this indicator reaches "000", time has run out and Macross will fell down. Play will resume from the be-

4. PLAYER (Macres's vitability)

5. BOSS (sitably of the Boss in that state)

6. TIME (remaining transformation time)

7. LEFT (number of remaining lives)

5 Number of transformation items

0 MP (many power)

### Metamorphoses


connections with additional there investigate on power and the source of the additional the construction processing and the source of the sour different forms by obtaining transformation starts


How to Metamorphose


When the Start Batton is pressed dorser the same, the select


· Macress retains his level as a mortal even

when he has metamorphosed











WARNING: Fer owners of projection televimenta. Still prototes or images may cause permanent patture take damage or mark, phereptor of the CHT. Avoid repeated or extended use of video garrees on large acreen projection taleviments.

### LIMITED WARRANTY

These versions is the compared participate of the Table product that the sameling is the form deleted in metanois and parameters. These Table products is said from all whole approach completed serversely of any lott, and Table is not half be form product. Table specification is said from (10K) days to athere replicat. Table specification is the same table is not product. Table specification is the of charge. The Table product Table specification is not half be the same product. Table specification is not charge to the same replicat. Table specification is not charge to the same replication of the specification of table to the same product table specification is not specification of table to the specification of table specification and table specification of table specification and table specification of table specification of table specification and table specification of table specification of table specification and table specification of table specification of table specification of table specification of table specification and table specification of table spe

The sensery shall not be appendix not shall be used in the senser that Take provides a senser have provide the take sense to be appendix that the senser that the take the take the beam of the take the take take the take take the senser take takes the take take takes the senser takes takes the takes takes takes the takes tak

Scere states do not aflow liverations as to how long an implied warrantly hask and/or exclusions of imstensions of incidental or consequential damages, so the above limitations and/or autosistes of bablety may not apply to you. This warrante gives you specific rights, and you may also have other rights which way how state to alate

> TAITO AMERICA CORPORATION SIG HOLBROOK DRIVE, WHEELING, ILUNOIS 60080 U.S.A. Tel (798) 529-6280

17